

MAXJOINT® ELASTIC

ELASTIC MORTAR FOR SEALING JOINTS SUBJECT TO MOVEMENT IN CONCRETE, PREFABRICATED AND CERAMIC ELEMENTS



DESCRIPTION

MAXJOINT® ELASTIC is a two-component product. Component A is a liquid based on special synthetic resins. Component B, supplied in powder form, as a mortar based mixture of cements, additives and special aggregates.

When both components are mixed, an elastomeric product with high bond strength is achieved, suitable for sealing joints and cracks in concrete, pre-cast elements, mortars, bricks or **other porous surfaces**.

APPLIC ATION FIELDS

- Sealing expansion joints with an in-service joint movement up to 15%.
- Joints in permanent immersion in pipelines, water reservoirs, water treatment plants, etc.
- Joints of concrete prefabricated elements and ceramic in façades and building construction.
- · Sealing of active cracks in concrete and masonry.
- Pointing mortar on all porous substrates subject to movement.

ADV ANT AGES

- Excellent adhesion on damp surfaces. Will bond totally to green/wet concrete. No bonding agent needed.
- Allows movement capability of joint up to 15%.
- Very high weather resistant and durability. No maintenance required.
- Non-slump on vertical joints.
- Suitable for joints in permanent contact with water.
 Positive and negative
- Easy to apply and finish.
- Non-toxic, non-flammable, environmentally friendly.
- Can be painted once cured with the desired colour.
 Or coated over using Maxseal Flex
- Can withstand negative/positive pressure



APPLIC AT ION INSTRUCTIONS Joint size

Joint must not be wider than 30 mm. Sealing depth should be at least half of joint width. Use polyethylene foam joint backing rod or *MAXCEL* with a diameter 25% greater than the joint width, in order to avoid stress of the bottom of *MAXJOINT ELASTIC*.

Substrate preparation

The surface to be sealed must be solid and clean, free of all traces of paint, efflorescence, loose particles, grease, form-stripping oils, dust, gypsum plaster, etc. Before applying **MAXJOINT ELASTIC**, dampen joint edge removing free-standing water.

Mix preparation

MAXJOINT ELASTIC is supplied as two pre-weighed components. Pour the resin, component A, into a clean container and add the powder gradually, Component B, while mixing with a low speed mixing drill (400 - 600 rpm), until a hom ogeneous mixture free of lumps is achieved. Avoid excessive mixing time and do not modify the proportions supplied between both components. Leave the mix to rest 2 minutes. Depending on relative humidity and temperature, pot life can vary between 30 - 60 minutes approximately After this time, remix to keep its workability but do not add water.

Application

To improve the surface adhesion, a primer of Component A- applied by brush to the joint edge is recommended. While the primer coat is still wet to touch, apply **MAXJOINT ELASTIC** into the joint by trowel, caulking gun or putty k nife. Apply against the bottom edge of joint in order to avoid any remaining internal air bubble.

For smoothing the surface, soaped water can be used immediately after applic ation.

Application Conditions

Do not apply MAXJOINT ELASTIC below 5 °C or if lower temperatures are forecast within 24 hours after application. Do not apply onto frozen or frosted surfaces.

Prevent fast drying during the first hours of curing. Protect against strong wind or direct sunlight at high

temperatures. Do not apply if rain is expected within 6-8 hours after application.

Curina

Curing time varies depending on temperature and relative humidity, as well on the joint size.

At 20 $^{\circ}$ C and 50 $^{\circ}$ C R. H., a 10 mm width application of *MAXJOINT ELASTIC* can be coated by *MAXSEAL FLEX* (Technical Bulletin n $^{\circ}$ 29) after a curing time of 7 days.

When subject to water immersion, allow a curing time for 3 weeks, in such weather conditions. If application is done below 10 °C, high relative humidity or unventilated areas, longer curing time is required.


Cleaning.

Tools must be cleaned with water immediately after application. Once the material hardens, it can only be removed by mechanical methods.


PACK AGING

MAXJOINT ELASTIC is supplied in 10kg pre-weighed sets (5kg li quid component A and 5kg powder component B). It is available in standard grey colour. Other colours are available on request.





Preparation and cleaning of joint



Placement of MAXCEL or backing rod

MAXJOINT®ELASTIC

STOR AGE

Twelve months in its original unopened sets, in a dry covered place, protected from frost, above 5 $^{\circ}$ C.

CONSUMPTION

MAXJOINT ELASTIC fills approximately 0,790 litres with 1 kg product. The following data is an approximate guideline depending on the joint size:

Approximate Consumption		
Joint size (mm)	kg / lineal metre	Lineal metre per 10 kg set
10 x 5	0,065	153
15 x 7,5	0,140	71
20 x 10	0,250	40
25 x 12,5	0,400	25
30 x 15	0,570	17

IMPORTANT WARNINGS

Do not add cement, water or aggregates to **MAXJOINT ELASTIC** to achieve higher coverage.


Do not apply MAXJOINT ELASTIC below 5 °C or if lower temperatures are forecast within 24 hours after application.

Do not apply onto frozen and frosted surfaces.

For further information, please consult our Technical Department.

SAFETY AND H EALTH

Component A: NON toxic, NON flammable. It is not classified as dangerous material for transportation.



Application of MAXJOINT ELASTIC

Component B: as all cement based product, is an abrasive and protective rubber gloves and s af et y goggles must be used when preparing the mix and during application.

If any of the components or mixture gets in contact with eyes or skin, rinse with clean water, but do not rub. If irritation continues, consult a doctor.

A Material Safety Data Sheet is available for **MAXJOINT ELASTIC** on request or is down loadable from website.

Disposal of the product and its empty containers must be according to official regulations. The proper disposal of the product is the responsibility y of the user.

GUARANTEE

The inform ation contained in this leaflet is based on our experience and technical knowledge obtained through laboratory testing and from bibliographic material. **DRIZORO** reserves the right to introduce changes without prior advice. Any use of this data beyond the purposes expressly specified in the leaflet will not be the Company's responsibility unless authorized by us.

The data shown on consumptions, measurement and yields are for guidance only and based on our experience. These data are subject to variation due to the specific atmospheric and jobsite conditions so reasonable variations from the data may be experienced.

In order to know the real data, a test on the jobsite must be done, and will be the clients responsibility. We shall not accept responsibility exceeding the value of the purchased product

For any other issues, consult our Technical Department.



View of the finished joint. It can be painted with the desired colour

TECHNICAL DATA		
External appearance component A	Milky white liquid	
External appearance component B	Grey powder	
Density component A	1,0 g/cm ³ ± 0,05	
Density component B	0,9 g/cm ³ ± 0,05	
Maximum aggregate size component B	0,2 mm	
Mixture proportion A + B	1:1 by weight	
Density fresh mixture A + B	1,26 g/cm ³ ± 0,05	
Density cured mixture A + B	$1,14 \text{ g/cm}^3 \pm 0,05$	
Pot life A + B	30-60 min	
Optimum application temperature	5 - 30 ºC	
Joint unhitching	None	
In-service joint movement	15 %	
Shore A Hardeness ISO 868	37	
Elastic modulus 60% EN 28339	0,38 MPA	
Tensile strength EN 28339	0,38 MPA	
Elongation at break EN 28339	60 %	
Elastic recovery EN 27-389	78 %	

Address: Unit 4/92Bryant Street Padstow NSW 2211

PO Box 649, Padstow, NSW 2211, AUSTRALIA

Tel: +61 2 9771 0011

Email: in fo@scientific water proofing products.com. au

National Hotline: 1300 303 301

www.scientificwaterproofingproducts.com.au/













